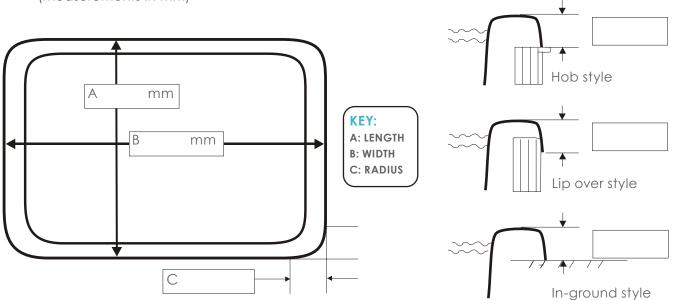
ROLL-ON SPA COVER Measuring Sheet



Measure the dimensions of your spa

- outside edge to outside edge
- (measurements in mm)

Choose one fibreglass lip style and provide measurement



Provide your contact details

Your Name	Contact Number(s)	
Address		
PO Number		Delivery Yes / No

If you know the make and model of your Make	Model	
spa, that information can be useful:		

I have read, understood and followed the Australian Spa Covers "Measuring Guide"

*Refer to diagram and description in the Australian Spa Covers "Measuring Guide"

Measuring Guide

Roll-On Spa cover



Measuring your spa

Measuring your spa is not difficult, with a little patience and help from a friend you will have accurate measurements in no time.

What you will need:

1. You will need two or three straight edges approximately one metre long any object with a straight edge, piece of wood, plastic or metal will do.

2. A tape measure with metric units.

3. Somebody to hold the other end of the tape for you (it is also a good idea to have this second person double check all your measurements).

Which measurements?

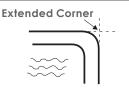
As few as three measurements may be required for your particular shaped spa, once again it is highly recommended that you ask us at Australian Spa Covers for a measuring sheet that is specific to your spa's shape.

Mandatory measurements

1. Length and width of your spa - it is important to check that your spa has the same length and width even if it looks the same.

 Lip style & height of the lip - all spas are not the same.
Radius of corners - any spa with rounded corners will need to have the radius measured. This is the most difficult of all measurements. Please ask for advice if you have difficulty with this measurement. Please refer to the definition of an extended corner and the radius of corners diagrams for more information.

Definition - Extended Corners Extended Corners When a spa has a curved or radius corner, the extended corner is where the sides would meet had the corner not been curved.



Measuring length and width

Measure across the spa, outside edge to outside edge. Use an upright ruler to allow for any flare in the lip.



Hob style

Lip over style

Lip style & height of lip

Use the diagrams to work out what lip style you have - this will help us work out what type of straps to include.

Use a ruler or straight edge to measure the length of the skirt required on your cover.

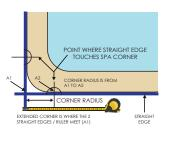
e skirt required on your Ver. SPA LIP TAPE MEASURE HEIGHT OF SPA COVER SKIRT FROM TOP SURFACE OF SPA DOWN TO WHERE IT MEETS YOUR DECK OR CABIINET OR TILES.

Strap placement

Our Roll-On spa covers are reinforced with fiberglass supports spaced every 300mm to 400mm, depending on the length of the cover. Straps are secured to every second or third support, which means we cannot offer custom strap placement for these covers. The straps are screwed into the fiberglass supports, making them removable if desired.

Radius of corners

Measure from the extended corner (i.e. where the sides would meet if the spa were square) to where the spa touches your straight edge.





AUSTRALIAN SPA COVER - TIERS

ROLL-ON COVER

Premium Excellence:

Elevate your spa experience with our Roll-On Spa Cover, the pinnacle of premium protection and performance. Designed to deliver unmatched quality & convenience, this cover is a game-changer for spa enthusiasts.

Features:

- * **Exceptional Energy Efficiency:** Minimize heating costs while maximizing energy savings with superior insulation.
- * Advanced Heat Retention: Maintain your spa's temperature with cutting-edge heat-retaining technology.
- * **Custom Tailored Fit:** Precision-made to match your spa's unique dimensions and requirements.
- * **Proudly 100% Australian Made:** Crafted with local expertise & dedication to quality.
- * **2-Year Manufacturer's Warranty:** Enjoy peace of mind with comprehensive coverage.
- * **Built for Durability:** Constructed with high-grade materials to withstand the test of time.
- * **Reinforced with Fiberglass Tubes & Bows:** Provides robust strength & resilience.
- * Effortless Rolling Mechanism: Designed for quick & easy application & removal.
- * **Convenient Pull System:** Features dual seatbelt handles on both ends for seamless operation.
- * **Secure Lockable Clips:** Ensures a tight, secure fit to prevent accidental openings.
- * **Size Range:** Available in sizes from 3 to 6 meters to suit a variety of spa dimensions.
- * Graphite Grey Colour: Adds a sleek, modern touch to your spa setup.
- * State-of-the-Art Sunbrella Premium Plus Material: Utilizes the latest in fabric technology for superior protection and longevity.
- * Fully Waterproof Coated Backing: Guarantees complete water resistance to keep your spa safe from the elements.

Experience the ultimate in spa cover technology with the Roll-On Spa Cover, where durability, efficiency, and style converge.



